

# **PORTFOLIO MANAGERS' VIEWS**



1 August 2022

#### **MALAYSIA & REGIONAL**

#### THE WEEK IN REVIEW (25-29 July 2022) & OUR MANAGERS' VIEWS

- **1. Monkeypox**: The World Health Organisation (WHO) declared a state of emergency on Monkeypox which has spread to over 70 different countries. However, the declaration was precautionary as the disease is likely not as transmissible or lethal as Covid-19. Hence, we view that another lockdown remains unlikely in Malaysia and the region. We remain positive on tourism-related industries such as hotels, gaming and aviation as their earnings progress to pre-COVID levels.
- **2. Bond Yield**: Malaysia's 10Y government bond yield has fallen to 3.900%, tracking the US 10Y Treasury yield as the markets expect a rate hike slowdown. This translates to a widening yield spreads between bonds and dividend-paying stocks. We favour net cash companies with sustainable dividend payouts as they are spared from rising borrowing costs and offer higher yields.
- **3. Gas**: Natural gas prices rose from \$7.9/mmbtu to a peak of \$9.6/mmbtu (+21%) during the week as Russia cuts gas supply into Europe. This was in response to the EU's plan to cut reliance on Russia gas after it invaded Ukraine. This may prompt higher demand for Brent Oil as a substitute energy source and push prices higher. We are invested in the oil and gas sector and maintain our view on high energy prices.
- **4. Plantation**: Soybean oil futures price surged as the market is concerned that the current hot weather condition could threaten soybean production. This in turn fueled palm oil future's price increase of 17% WTD. We view Indonesia's recent palm oil export easing as a short-term negative but will resume its elevation over the medium term. Hence, we remain invested in the plantation sector.

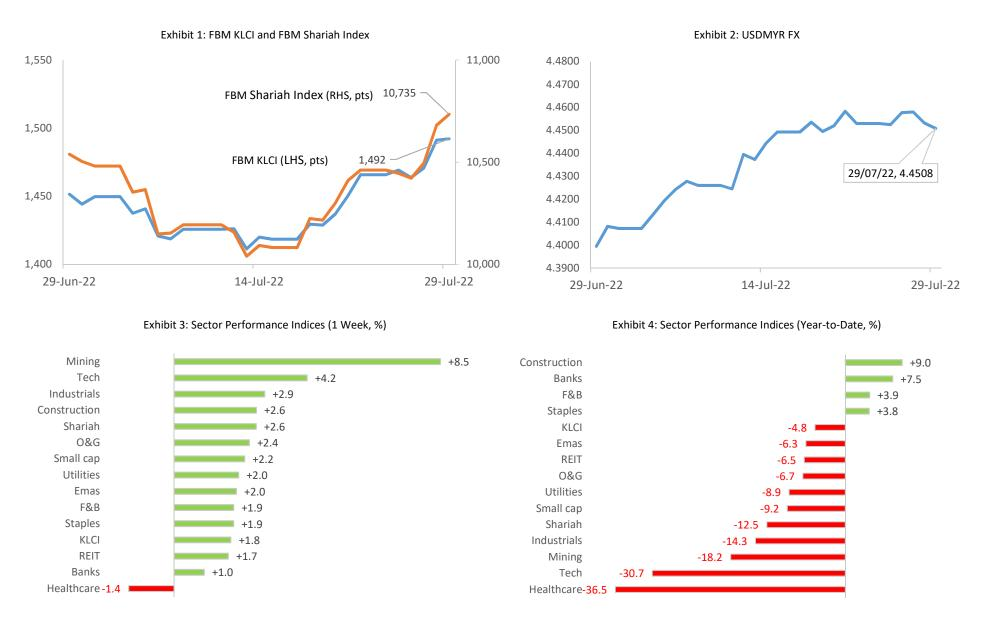
## **MALAYSIA & REGIONAL (cont'd)**

- **5. Tech**: Last week, some Malaysian tech companies released their Q2 results. Earnings were within expectations and growth prospects remained intact. However, the guidance from companies were starting to turn negative due to potentially weaker demand from high inflation. Despite these mixed signals, the KL Technology Index rose 5.7% as investors were attracted by cheap valuations. We are currently underweight on tech but are turning slightly positive as the sector may have already priced in the negative news and the falling bond yields may signal that the sector is approaching an inflection point.
- **6. Flows**: In the week of ended 29 July, foreign investors were net buyers with a total net inflow of RM153mil, while local institutions and retail remained net sellers. On a sectoral basis, the industrial products and services, technology and plantation sectors saw the highest net foreign outflows. The financial services, consumer products and services and utilities saw the highest net foreign inflows, suggesting foreigners are moving into defensive stocks to shield from economic slowdown. Our funds' postions in banks and utilities benefitted from the inflows.
- **7. US**: The US Fed announced a 75bps rate hike and guided that they may slow down monetary tightening to observe its effectiveness. The market took this positively as it potentially signaled the peak of the Fed's hawkish monetary stance. This is despite reporting a second consecutive quarter of negative economic growth. We view that the US is approaching a mid-cycle slowdown and the change in the Fed's monetary stance is supportive for financial markets going forward.

## **MALAYSIA & REGIONAL (cont'd)**

**8. Valuation**: Despite the recent improvement in KLCI, valuations are still relatively cheap. Based on KLCI level of 1,492.23 as at last Friday's close and using consensus market EPS integer of 104.1 for 2022, the market is trading at a 2022 price-earnings ratio (PER) of 14.3x. This is a minus-one standard deviation below its 5Y average of 16.1x. The market's price-to-book ratio (PBR) of 1.41x (below the 5Y average of 1.55x) and DY of 4.6% (above 5 years average of 3.6%) are also supportive of the stock market. Finally, Malaysia is trading at an 11% premium against Asia ex-Japan's PER. This is at the low end of its 5Y average of 0% to 40% premium (excluding the pandemic period in 2020 & 2021). As such we are positive on Malysian equities.

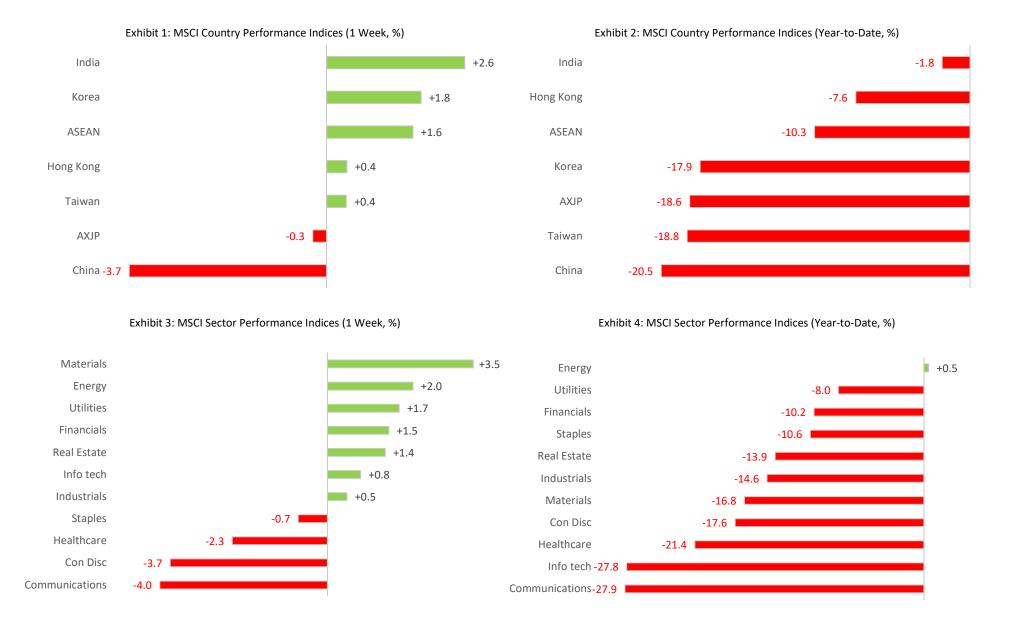
#### **MALAYSIA**



### **MALAYSIA**

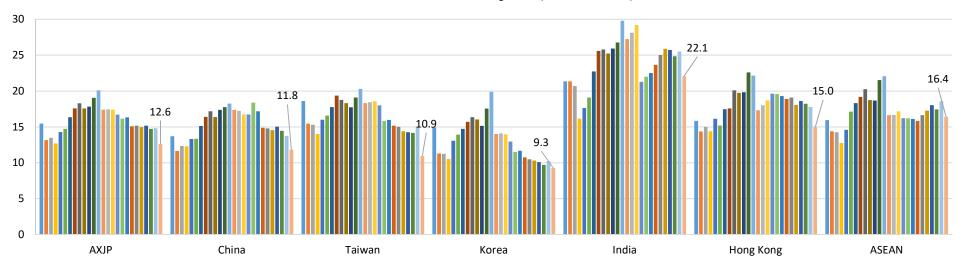
Exhibit 5: Malaysia's Premium/Discount (%) to Asia ex-Japan based on Current PER (%) Exhibit 6: KLCI's 2022 Price-Earnings Ratio (PER, x) 50 22 vs. Asia exJP 40 29-Jul-22, +14 20 30 20 18 29-Jul-22, 14.3 10 16 0 -10 14 -20 29-Jul-22, -12 12 -30 29-Jul-17 29-Jul-19 29-Jul-20 29-Jul-22 29-Jul-17 29-Jul-18 29-Jul-19 29-Jul-20 29-Jul-21 29-Jul-22 29-Jul-18 29-Jul-21 Exhibit 7: KLCI's Price-to-Book Ratio (PBR, x) Exhibit 8: KLCI's Dividend Yield (DY, %) 5.0 1.8 4.8 29-Jul-22, 4.6 1.7 4.6 4.4 1.6 4.2 4.0 1.5 3.8 3.6 1.4 29-Jul-22, 1.5 3.4 3.2 1.3 3.0 1.2 2.8 29-Jul-17 29-Jul-18 29-Jul-19 29-Jul-20 29-Jul-21 29-Jul-22 29-Jul-17 29-Jul-18 29-Jul-19 29-Jul-20 29-Jul-21 29-Jul-22

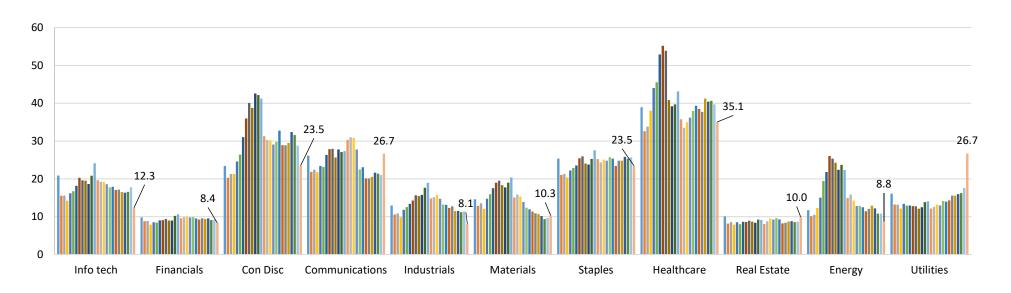
#### **REGIONAL**



## **REGIONAL**

Exhibit 5: Year 2022 Price-Earnings Ratio (Dec 2019-Current)





### **FOREIGN NET FLOWS**



#### **DISCLAIMER**

This document is prepared for general circulation and for information purposes only and under no circumstances should it be considered or intended as an offer to sell or a solicitation of an offer to buy the securities referred to herein. Investors should note that values of such securities, if any, may fluctuate and that each security's price or value may rise or fall. Opinions or recommendations contained herein are in form of technical ratings and fundamental ratings. Fundamental ratings include various financial data from the income statement, balance sheet, and cash flow statement items such as sales, profit, all important ratios, cash flows, working capital, cash conversion cycle and etc. over the past quarters and years. Technical ratings may differ from fundamental ratings as technical valuations apply different methodologies and are purely based on price and volume-related information extracted from the relevant jurisdiction's stock exchange in the equity analysis. Accordingly, investors' returns may be less than the original sum invested. Past performance is not indicative of future performance. This document is not intended to provide personal investment advice and does not take into account the specific investment objectives, the financial situation and the particular needs of persons who may receive or read this document. Investors should therefore seek financial, legal and other advice regarding the appropriateness of investing in any securities or the investment strategies discussed or recommended in this document. The information contained herein has been obtained from sources believed to be reliable but such sources have not been independently verified by Astute Fund Management Berhad ("AFMB") (formerly known as Apex Investment Services Berhad) and consequently no representation is made as to the accuracy or completeness of this document by AFMB and it should not be relied upon as such. Accordingly, AFMB and its officers, directors, associates, connected parties and/or employees (collectively, "Representatives") shall not be liable for any direct, indirect or consequential losses or damages that may arise from the use or reliance of this document. Any information, opinions or recommendations contained herein are subject to change at any time, without prior notice. This document may contain forward-looking statements which are often but not always identified by the use of words such as "anticipate", "believe", "estimate", intend", "plan", "expect", "forecast", "predict" and "project" and statements that an event or result "may", "will", "can", "should", "could " or "might" occur or be achieved and other similar expressions. Such forward-looking statements are based on assumptions made and information currently available to us and are subject to certain risks and uncertainties that could cause the actual results to differ materially from those expressed in any forward-looking statements. Readers are cautioned not to place undue relevance on these forward looking statements. AFMB expressly disclaims any obligation to update or revise any such forward-looking statements to reflect new information, events or circumstances after the date of this publication or to reflect the occurrence of unanticipated events. AFMB and its officers, directors and employees, including persons involved in the preparation or issuance of this document, may, to the extent permitted by law, from time to time participate or invest in financing transactions with the issuer(s) of the securities mentioned in this document, perform services for or solicit business from such issuers, and/or have a position or holding, or other material interest or effect transactions, in such securities or options thereon, or other investments related thereto. In addition, it may make markets in the securities mentioned in the material presented in this document. One or more directors, officers and/or employees of AFMB may be a director of the issuers of the securities mentioned in this document to the extent permitted by law. This document is prepared for the use of AFMB clients, consultants or Representatives and may not be reproduced, altered in any way, transmitted to, copied or distributed to any other party in whole or in part in any form or manner without the prior express written consent of AFMB. AFMB and its Representatives accepts no liability whatsoever for the actions of third parties in this respect. This document is not directed to or intended for distribution to or use by any person or entity who is a citizen or resident of or located in any locality, state, country or other jurisdiction where such distribution, publication, availability or use would be contrary to law or regulation. This document is for distribution only under such circumstances as may be permitted by applicable law. The securities described herein may not be eligible for sale in all jurisdictions or to certain categories of investors. Without prejudice to the foregoing, the reader is to note that additional disclaimers. warnings or qualifications may apply based on geographical location of the person or entity receiving this document.

This document has not been reviewed by the Securities Commission Malaysia ("SC"), Federation of Investment Managers Malaysia ("FIMM") and Employees Provident Fund ("EPF"). The SC, FIMM and EPF are not liable for this document and are not in any way associated with this document. The SC, FIMM and EPF are not responsible for the contents herein and do not make any representation on the accuracy or completeness of this document, either in whole or in part.

Data, charts and news sources are derived from Bloomberg. Portfolio Managers' Views are from Astute Fund Management Berhad.